Family File Cleanup

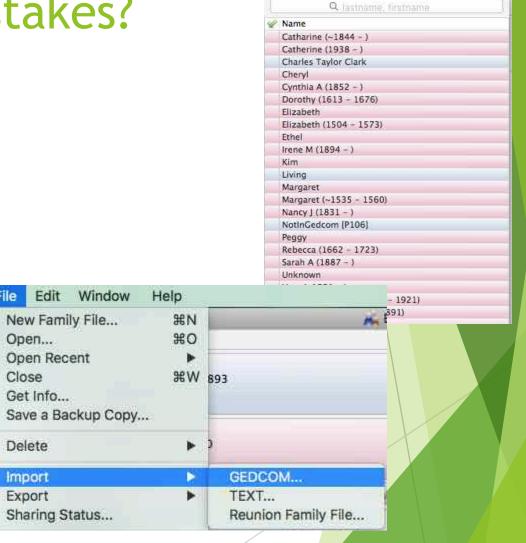
By Pamela Brigham
09 Jul 2016

What are we covering - Spring cleaning!

- Duplicate people match & merge
- Match & Merge Sources
- Tips & tricks for finding issues

How do we end up with mistakes?

- Adding people
 - ► Check the people bar to see if they already exist
- Importing GEDCOMs
 - ► From people you trust
 - ▶ Who did you include and who did they include?
- Typos
 - What year is it? 1816, 1916, 2016?
- Incorrect information entered
 - ▶ Does the information make sense?



People (3944) ▼

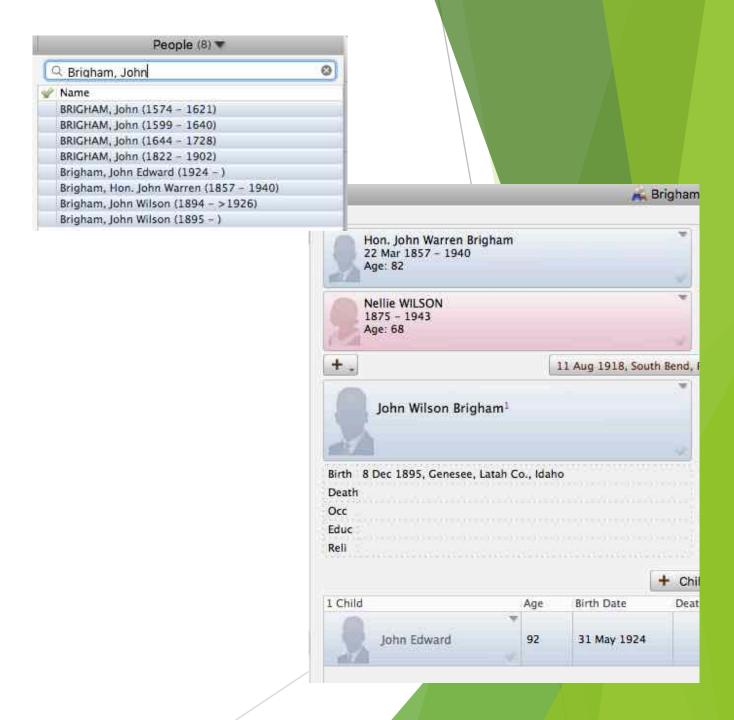
Match & Merge

- Reunion's tool for merging duplicate people
- Need to be in family view
- Two types
 - Easy merge just a few people to merge
 - Match & Merge function
 - ► Have a bunch of duplicate people scattered throughout the family file
- DO NOT use this to carelessly import a bunch of GEDCOMs and expect Match & Merge will find all the duplicates



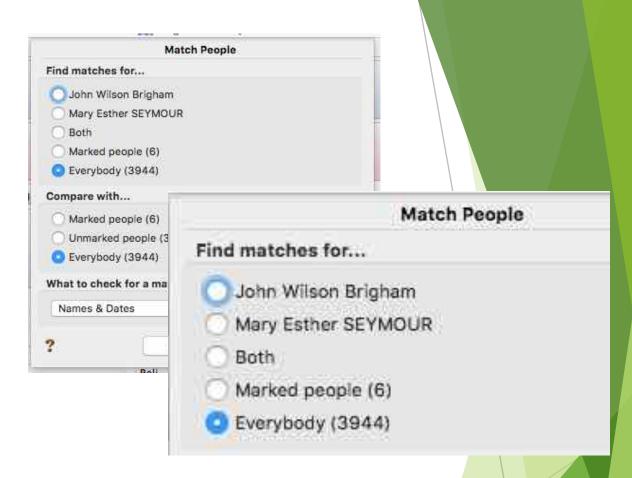
Easy Merge

- Three steps
- 1 Find person in people sidebar
- 2 Select person with most complete information
 - Person will appear in the family view
 - This person is the keeper of existing and new info
- 3 Drag duplicate people to person in family view



Finding Matches

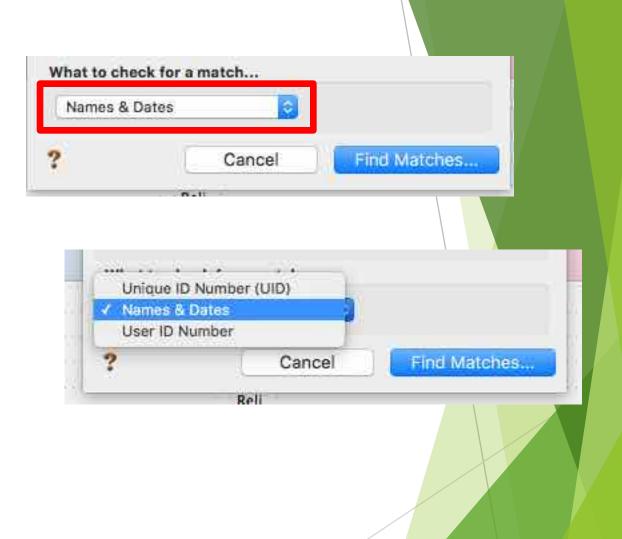
- Who to search on
 - Specific people from family view
 - Marked people
 - Everybody
- Who to compare to
 - Marked people
 - Unmarked people
 - Everybody
- WARNING: Comparing Everybody to Everybody can take time!
- Search time is exponentially related to the number of people selected





Finding matches

- What to search on
 - Names & Dates
 - Default
 - Most common
 - Allows Reunion to use "fuzzy logic" for comparison
 - ▶ Generational naming
 - Unique ID Number (UID)
 - Used when a previously exported information needs to be imported
 - User ID Number
 - ▶ User generated number for each person

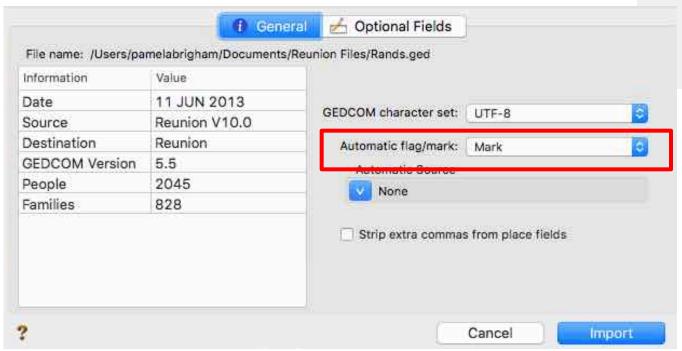


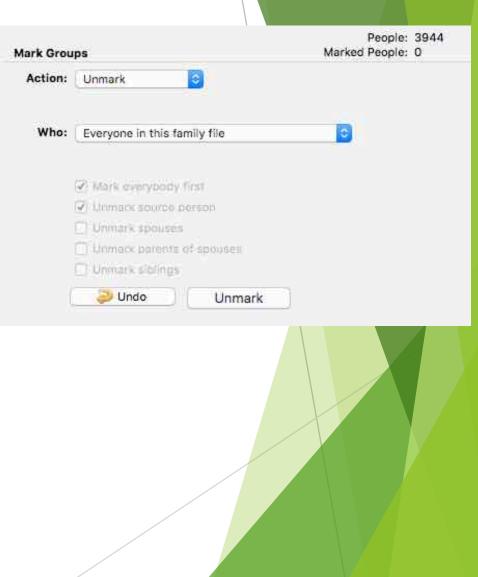
- Importing a known GEDCOM
 - Export a branch from your family file
 - Provide to someone else to edit
 - Re-import after changes
 - Assumes import/export keeps Unique ID #
 - Use Unique ID # (UID) to find duplicates



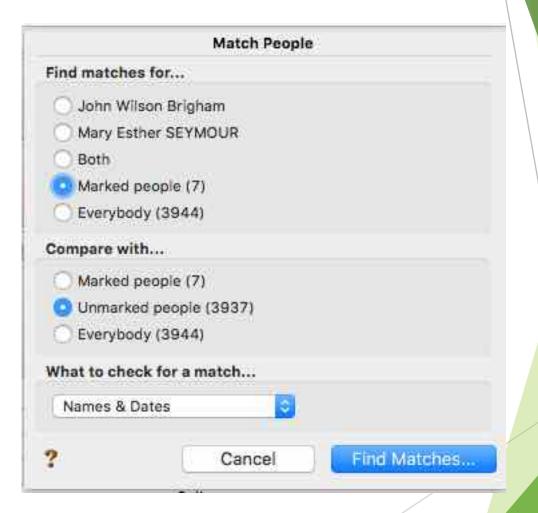


- Importing an unknown GEDCOM
 - Unmark all people in existing family file
 - Mark all people in GEDCOM being imported using Automatic flag/mark feature

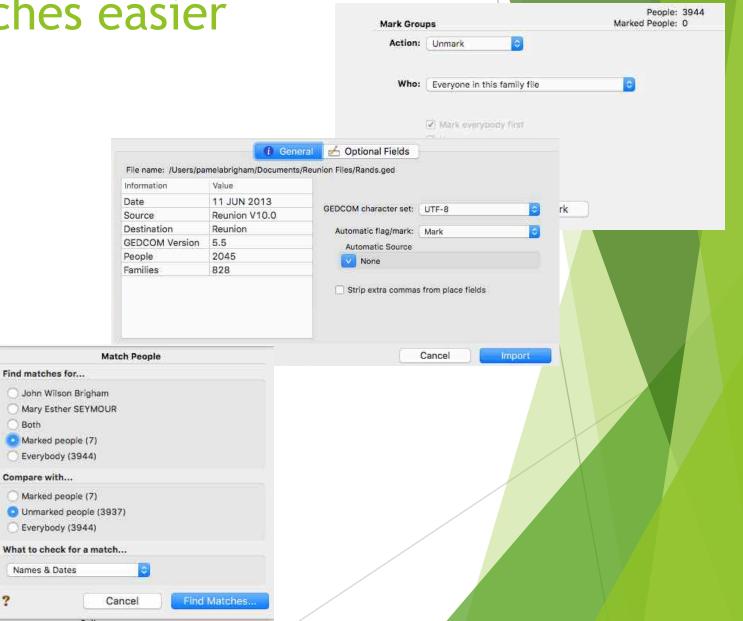




- Importing an unknown GEDCOM
 - Select find matches for marked people
 - Compare with unmarked people
 - Saves time for comparing people in new GEDCOM to existing people

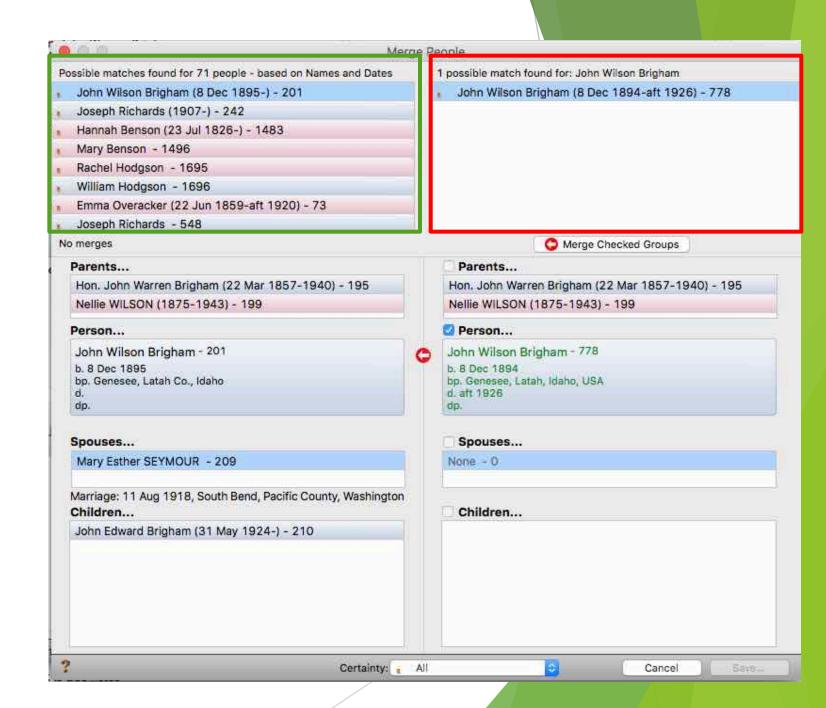


- Importing one Reunion Family file into another
 - Similar to importing a GEDCOM
 - Unmark everyone in one family filte
 - Mark everyone on the imported family file
 - Compare marked to unmarked people



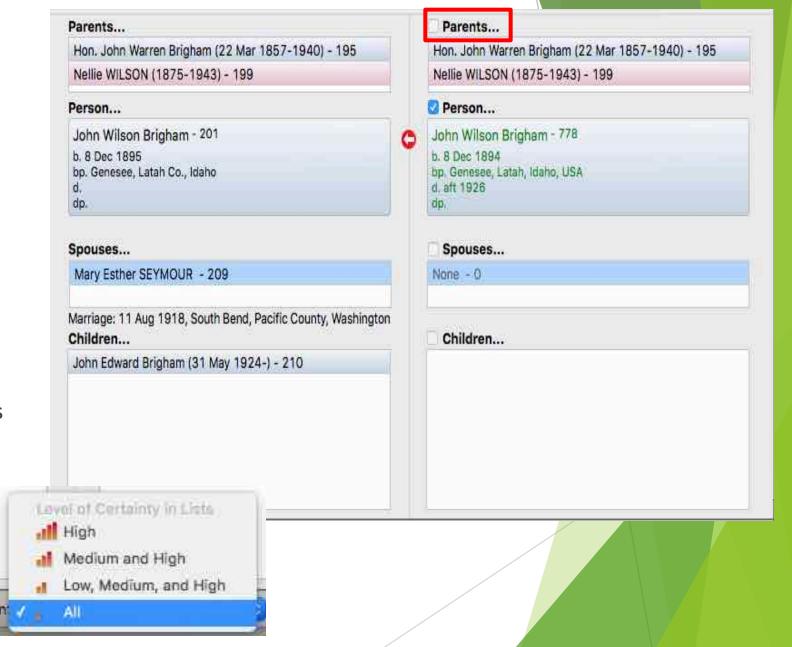
Merging People

- Upper left list
 - Shows people who have possible duplicates
- Upper right list
 - Shows the matches for person selected from left list



Merging people

- Synopsis of people in the window
 - Allows you to determine if the selected people are matches
 - Check parents & children
 - Check dates & places
- Merging parents, spouses, & children
 - Check/uncheck boxes to merge as needed
- Certainty
 - Reunion evaluates how close of a match it is
 - Can be used to filter a large number of matches



Merging people

- Comparing people
 - Can double click on anyone to see them in family view for easier comparison
- Color coding
 - ▶ Green -
 - Person on right different from person on left
 - Person left is target person



Merging People

- Color coding
 - Gray
 - Person on right no corresponding person on left
 - Will be added to the family view for the record on the left
 - Black
 - Person on right exactly the same as person on left
 - ▶ Same user ID



Merge People

- Buttons in the merge window
 - Save Nothing will happen permanently until you click the Save button. Clicking any of the other buttons doesn't change anything in your family file until you click Save.
 - Merge checked groups To merge the records for the checked people on the right with the people in the left, click the Merge Checked Groups button.
 - Merge all high certainty matches A "high certainty" match is defined as two people with the same Unique ID Number or two people with exactly the same name, birth date, and death date. If Reunion finds any high certainty matches, clicking this button will merge them all.
 - Cancel To exit the Merge People window altogether, without making any changes, click the Cancel button.



What happens in the merge?

- Right merges with left
- Information from right is transferred to left
- Person on the right is deleted
- Links to parents, children, spouses move to person on the left
- Names most recent changed date takes priority
- Names any other names create a new note "Match & Merge"
- Finding duplicate fields under conditions->attributes





Match & Merge Fuzzy Logic

- Add people that shouldn't be added during the merge
- Not add people you want added
- Might need to use easy merge way on some people first to get better results in Match & Merge
- Might end up with duplicate spouses that will need to be fixed

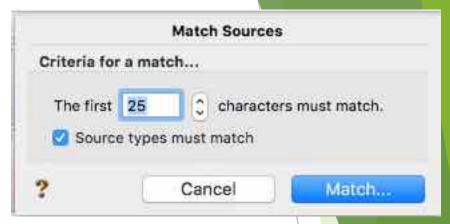
Match & Merge Sources

- When importing GEDCOMs review sources for duplicates
- 3 ways to Match & Merge sources
- Easy way drag & drop sources onto each other
 - Confirmation window appears
 - ► This cannot be undone
- Second way
 - ► Right click (Control-Click) on the source
 - Select Merge source into another source
 - Enter source number

T45	rice ruitii web. Alizona, ring A grave inge	۸, ۱٥	01
146	Edit Source 146	₩E	16
148	Show Usage of Source 146	雞U	on
149	Mark People Using Source 146		5 (
150	Copy Text of Source 146	ЖC	de
151	Delete Source 146	黑区	ry
152	Duplicate Source 146	器D	7-
153			6-
154	Find Unused Sources		in
155	Find Citation Detail		18
156	2 1 2 12 12 1/2		A
157	Create Usage Report for All Sources		ex
158	Merge Source 146 into Another Source		85
159	Match & Merge Sources		His
160		recorder.	im
161	Free Form Iowa. Births and Christenings In	dex.	185

Match & Merge sources

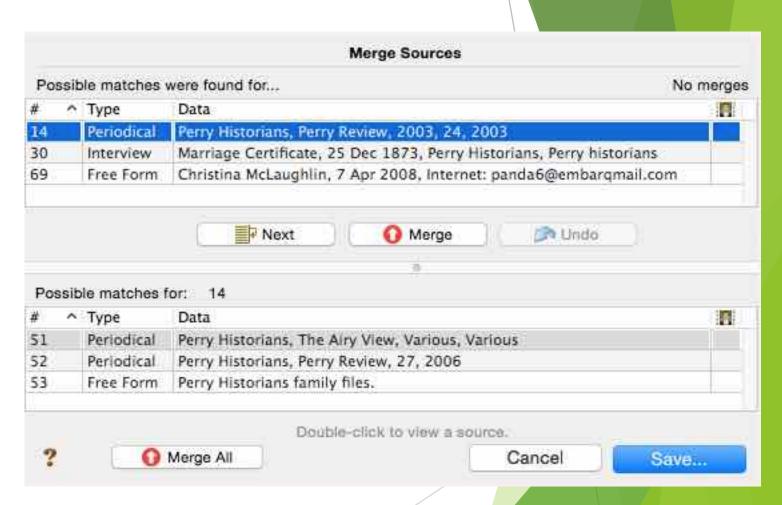
- Third way Match & Merge Sources
- Select this from file menu
- Must be in family view
- Find matches based on characters & source types
- Top is what matches were found for
- Bottom are found matches
- Double click on a match to review it more





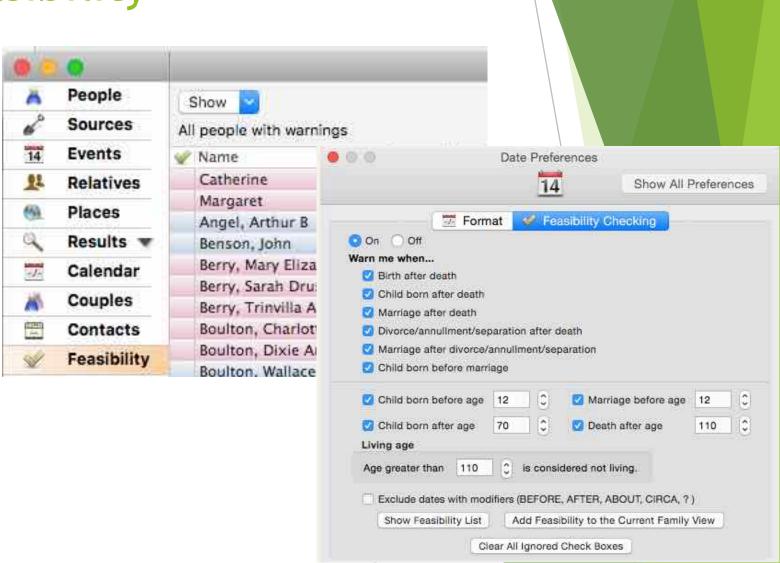
Match & Merge sources (cont.)

- Merge will merge the bottom source with the top
- Any additional data from bottom source added to the top
- Citations links are moved from the bottom source to the top source
- Nothing is updated until you click save
- You can undo a merge before you save if you accidently merge sources
- Merge all only if you are very sure that all sources are duplicates



Tips & Tricks - Feasibility

- Found under lists
- Can be checked when you enter dates
- Setup date checking under preferences
- Good to run after importing data (GEDCOM or Family File)



Tips & Tricks - Reports & Find

- Statistics should provide similar results as feasibility
 - ▶ Show Age at first/last child
 - ► Show Age at first marriage
- Multimedia files
 - Show missing files
- Find -> Unlinked people
 - ▶ No children, parents or spouse
 - ▶ Will show up as an island also

Tips & Tricks - Islands

- Groups of people linked to each other, but not linked to people in other islands
- Separate fragments of a family tree
- Can get created when importing GEDCOMS
- Can be used for researched, but not properly linked family tree branches

Questions?